LAND ROVER DISCOVERY

ENTER scroll or swipe to interact

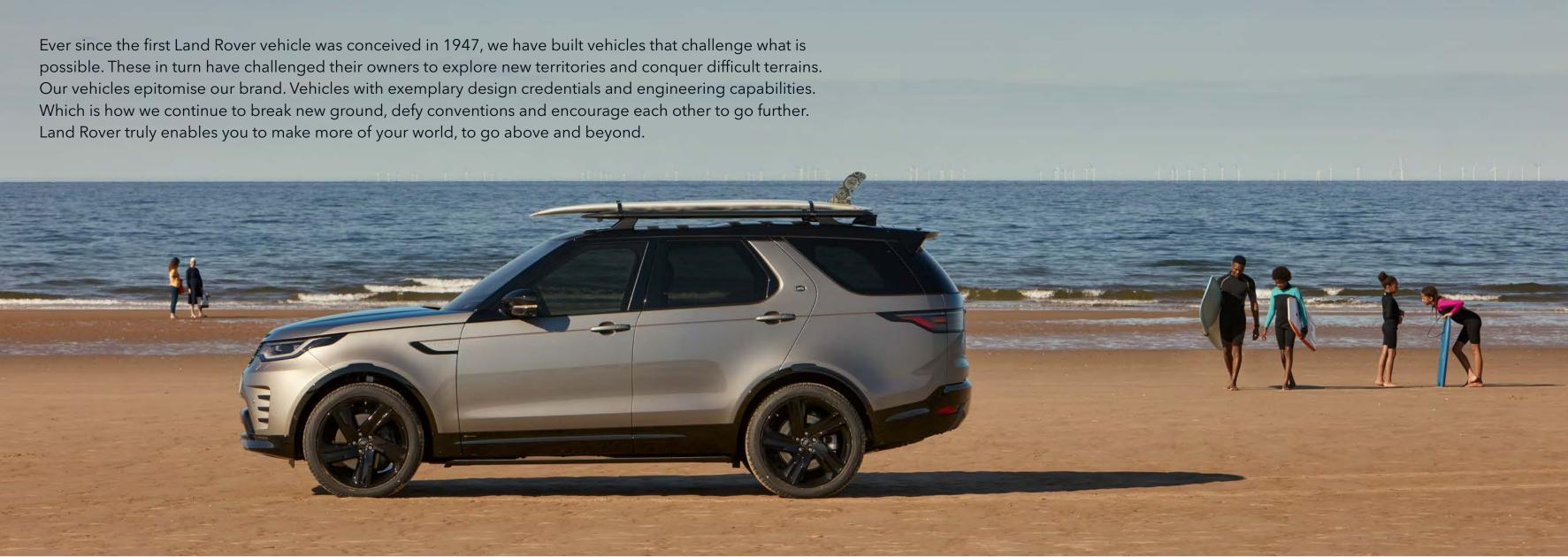
DISCOVER

ABS II5



ABOVE & BEYOND





1)

VERSATILITY

CAPABILITY

TECHNOLOGY



ABOVE & BEYOND

YOUR DISCOVERY

DESIGN

EXTERIOR

Design refinements such as the front grille and bumpers give Discovery a defined stance. Land Rover Discovery R-Dynamic presents a compelling combination of sporting character and versatility, with unique bumpers, wheels and rear light designs. Roof options include a fixed or sliding panoramic and a Narvik Black contrast roof*.

*Model dependent. Narvik Black contrast roof fitted as standard on all R-Dynamic models.

DESIGN

VERSATILITY

CAPABILITY

TECHNOLOGY



YOUR DISCOVERY



UNMISTAKABLE DESIGN


Sculpted headlights with a distinctive signature graphic and Matrix LED headlight technology* maximise visibility, while body-coloured side ingots add to the seamless design of the vehicle. The enhanced visual harmony of the rear end also elevates the vehicle's contemporary appeal, with R-Dynamic featuring unique desaturated tail light designs.

*Linked feature.

DESIGN

VERSATILITY

CAPABILITY



YOUR DISCOVERY

CHOOSE YOUR COLOUR AND WHEELS

With 12 paint colours available, including Lantau Bronze, Hakuba Silver and Charente Grey, adding your personal touch to Land Rover Discovery is easy. And thanks to a wide variety of wheels, ranging from 19" to 22" in various finishes, your options for personalisation don't end there. Use the configurator to build your perfect Land Rover Discovery.




DESIGN

VERSATILITY

CAPABILITY

TECHNOLOGY



YOUR DISCOVERY



INTERIOR

 \uparrow

The contemporary interior includes second row seating with deep seat cushions, and ergonomic design providing enhanced comfort for you and your family. Touches such as the centre console's deep storage compartment allow for greater convenience and flexibility, while the hidden-until-lit switches of the steering wheel and the intuitively designed toggle shift keep everything you need right at your fingertips.

DESIGN

VERSATILITY

CAPABILITY

TECHNOLOGY


YOUR DISCOVERY

STEP INTO YOUR WORLD

Premium materials are used extensively throughout Discovery's luxurious cabin, including non-leather alternatives. Exclusive to R-Dynamic, duo tone seats with contrast stitching* are also available in an Ebony/Light Oyster colourway. Now you can explore in enhanced style and comfort - no matter where your adventures take you.

G⁺ BUILD YOUR OWN





DESIGN

VERSATILITY

CAPABILITY

TECHNOLOGY

YOUR DISCOVERY

VERSATILITY

UNCOMPROMISING SPACE AND PRACTICALITY

If you're planning trips with up to seven of you, Discovery's flexible seven-seat layout offers the perfect solution. Intelligent Seat Fold* allows you to easily configure the second and third row for an ample loadspace of up to 2.391 litres. Clever storage compartments throughout the interior allow you to carry items of all shapes and sizes with absolute ease.



DESIGN

1

VERSATILITY

CAPABILITY

TECHNOLOGY

*Linked feature.

YOUR DISCOVERY

SAFETY

With up to five ISOFIX points, installing child seats in this family SUV is easy. They ensure a strong connection between the child seat and the vehicle. Discovery achieved the maximum five-star safety rating from Euro NCAP and features a comprehensive system of up to eight driver and passenger airbags to help keep your family safe. Land Rover Discovery includes a range of driver assistance features as standard, including 3D Surround Camera, Emergency Braking, Cruise Control and Speed Limiter, and Lane Keep Assist. Blind Spot Assist Pack* and Driver Assist Pack* are available to help with everyday driving and more tricky manoeuvres, delivering even greater safety and convenience.



*Linked feature. Model dependent.

1


DESIGN

VERSATILITY

CAPABILITY

TECHNOLOGY

YOUR DISCOVERY



POWERED CONVENIENCE

Discovery offers ultimate convenience. Powered gesture tailgate¹ allows you to open and close the boot even when your hands are full, while the powered inner tailgate¹ provides a platform for social events, or more everyday tasks like changing the kids' muddy boots. Plus, the Activity Key² lets you enjoy your adventures without needing to take your conventional car key.

¹Linked feature. ²Optional feature.

 \square

DESIGN

VERSATILITY

CAPABILITY

TECHNOLOGY

YOUR DISCOVERY

COMFORT WITHOUT COMPROMISE

Create the perfect cabin environment for you, your family and friends. Unique to Land Rover Discovery, three rows of heated seats* mean each passenger can set their preferred level of warmth, while Four-zone Climate Control* lets you configure the temperature in the first two rows and improves ventilation to the third. Optional Cabin Air Ionisation* enhances driver and passenger wellbeing with a specially designed filter that captures fine particles from the outside air, such as PM2,5 and airborne allergens like dust and pollen. Entry and exit to the vehicle is made easier with Automatic Access Height, using air suspension to lower the vehicle by up to 40mm.





*Linked feature.

1)

DESIGN

VERSATILITY

CAPABILITY

TECHNOLOGY

YOUR DISCOVERY



STAY CHARGED

Stay connected on all your adventures. Land Rover Discovery's multiple USB-C charging points and additional USB port incorporated into the integrated Click and Go dock* mean every occupant can enjoy fast charging and entertainment wherever they're sat in the vehicle. Optional wireless device charging also removes the need for wires or charging docks.

*Linked feature.

1)

DESIGN

VERSATILITY

CAPABILITY

TECHNOLOGY

YOUR DISCOVERY

DRIVER ASSISTANCE PACKS



BLIND SPOT ASSIST PACK¹

Blind Spot Assist² - If another car is detected in your blind spot when you begin to change lanes, a warning light illuminates in the corresponding door mirror and steering torque encourages you to guide your vehicle away from potential collision.

Clear Exit Monitor - Warns passengers as they exit of approaching hazards, such as passing vehicles and cyclists.

Rear Traffic Monitor - Warns you of vehicles, pedestrians or other hazards approaching from either side. Particularly useful when reversing out of a parking bay.

DRIVER ASSIST PACK¹

Blind Spot Assist Pack - Contains Blind Spot Assist*, Rear Traffic Monitor and Clear Exit Monitor.

Rear Collision Monitor - If a vehicle approaching from behind is not slowing down, Land Rover Discovery will attempt to alert the approaching driver to brake by automatically flashing the hazard lights.

Adaptive Cruise Control - Keeps your vehicle a safe distance from the vehicle in front, should it slow or stop when you're cruising or travelling in slow-moving traffic. If the vehicle in front stops, you will come to a smooth halt.

¹Optional feature. ²Blind Spot Assist can help prevent collisions. If your vehicle detects another car in your blind spot when you begin to change lanes, a rotational force is automatically applied to the steering wheel – indicating a steering correction should be made. In-car features should be used by drivers only when safe to do so. Drivers must ensure they are in full control of the vehicle at all times.

DESIGN

VERSATILITY

CAPABILITY

TECHNOLOGY

THE WORLD OF LAND ROVER

YOUR DISCOVERY

CAPABILITY

From refinement and fuel economy to effortless power, Discovery offers a range of engines. For clean, efficient power, our Mild Hybrid engines utilise a battery to harvest, store and redeploy energy normally lost during deceleration*. Our petrol engines provide an engaging, direct driving experience, well suited to shorter journeys like shopping trips and after-school activities.

Or, offering fantastic fuel economy over greater distance and producing higher levels of torque at lower engine speeds, diesel engines are ideal for longer journeys, motorway cruising, towing and off-roading.

*Engine dependent. Official EU test figures. For comparison purposes only. Real-world figures may differ.



DESIGN

VERSATILITY

CAPABILITY

TECHNOLOGY

YOUR DISCOVERY

ULTIMATE ADAPTABILITY

All Wheel Drive (AWD) ensures a confident drive, on or off road. On slippery surfaces, such as grass and snow, AWD and Terrain Response work together to automatically balance torque between the front and rear wheels, maximising traction. Plus, a towing capability of up to 3.500kg and Advanced Tow Assist* make transporting anything from trailers to horseboxes easier.



*Engine dependent. Linked feature.

 \square

DESIGN

VERSATILITY

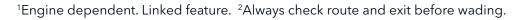
CAPABILITY

TECHNOLOGY

YOUR DISCOVERY

EXPLORE IN CONFIDENCE

Achieve the best possible vehicle setup through Terrain Response 2¹, which automatically selects the optimum driving mode. Hill Descent Control takes the strain out of difficult slopes by maintaining a constant speed and applying braking separately to each wheel, while All Terrain Progress Control¹ helps to set and maintain a steady speed in challenging off-road conditions. A 900mm wading depth and Wade Sensing technology also help to confidently tackle water crossings, alerting you if water approaches the maximum wading depth².





DESIGN


11

VERSATILITY

CAPABILITY

TECHNOLOGY

YOUR DISCOVERY



EFFORTLESS OFF ROAD

Making each journey easier, ClearSight Ground View¹ allows you to effectively see 'through' Land Rover Discovery's bonnet and display multiple exterior views as you drive. Adaptive Dynamics automatically optimises the suspension settings to provide the perfect balance of refinement and agility, while Configurable Terrain Response² allows you to individually personalise your off-road system preferences. Combine this with Discovery's Twin-speed Transmission² - which can prove invaluable in challenging conditions such as steep inclines or declines - and you'll find that no adventure is out of reach.

¹ClearSight Ground View dependent on 3D Surround Camera. Image is not live. Check surroundings for safety. Optional feature. ²Engine dependent. Optional feature.

DESIGN

VERSATILITY

CAPABILITY

TECHNOLOGY

YOUR DISCOVERY

IN-CAR TECHNOLOGY

SIMPLICITY AS STANDARD

Find what you're looking for quickly - without getting lost in menus, screens and hidden features. Land Rover Discovery's infotainment system, Pivi Pro*, features an intuitive 11,4" Touchscreen interface for greater efficiency and enjoyment. Reach everyday tasks in two taps or less, right from the home screen. You'll be accompanied by the latest in-car artificial intelligence, providing features such as the self-learning navigation system, for a fully connected journey.



*Connected Navigation will require further subscription after the initial term advised by your Land Rover Retailer. Your vehicle is prepared for Apple CarPlay[®]. The services offered by Apple CarPlay depend on feature availability in your country, please see **apple.com/uk/ios/feature-availability/#apple-carplay** for more information. Your vehicle is prepared for Android Auto[™]. The services offered by Android Auto depends on feature availability in your country, please see **android.com/intl/en_uk/auto/** for more information. All in-car features should be used by drivers only when safe for them to do so. Drivers must ensure they are in full control of the vehicle at all times. Pivi and InControl features, options, third party services and their availability remain market dependent - check with your Land Rover Retailer for local market availability and full terms. Mobile network connectivity cannot be guaranteed in all locations. Information and images displayed in relation to the InControl technology, including screens or sequences, are subject to software updates, version control and other system/visual changes depending on options selected.



DESIGN

VERSATILITY

CAPABILITY

TECHNOLOGY

YOUR DISCOVERY

PREMIUM FUNCTIONALITY

With Pivi Pro¹ you'll enjoy fast start-up and even greater connectivity. With the Remote App², your Discovery is always in the palm of your hand. Preset your navigation, confirm your vehicle's location, check fuel levels and set the interior temperature – all before you've opened the car door. Along the way, intelligent re-routing can find you the best path to take, as well as updating parking availability, fuel price comparisons, café locations and traffic hotspots. Intelligent and intuitive, it also learns your regular and favourite routes, so that Smart Voice Guidance can make sure your song won't be interrupted with unnecessary instructions. A 12,3" Interactive Driver Display is available exclusively for Metropolitan Edition, as is a Head-up Display, which projects key information onto the windscreen in your line of sight, so you can focus on the road ahead.

¹Connected Navigation will require further subscription after the initial term advised by your Land Rover Retailer. ²Remote contains subscription services that can be extended after the initial term advised by your Land Rover Retailer. The Remote App will need to be downloaded from the Apple App Store/Google Play Store. In-car features should be used by drivers only when safe to do so. Drivers must ensure they are in full control of the vehicle at all times. Vehicle shown is Land Rover Discovery Metropolitan Edition.



DESIGN

VERSATILITY

CAPABILITY

TECHNOLOGY

YOUR DISCOVERY

ENTERTAINMENT FOR ALL

We know how important it is for you to stay connected. With Pivi Pro's Online Pack with Data Plan¹, you can enjoy your favourite music streamed from multiple services, including Spotify, TuneIn and Deezer, right through your Discovery's speakers. As passengers, you can all take full advantage of the optional Wi-Fi Enabled with Data Plan², streaming entertainment with up to 20GB of data per month. Whether that's browsing your socials, playing online games, or immersing yourselves in a movie³.

¹Fair use policy may apply. Standard one-year subscription, which can be extended after the initial term advised by your Land Rover Retailer. ²Fair use policy applies. After 20GB of data is used within a month, data speeds and functionality on vehicle may reduce for the rest of the month. ³Playback time is dependent on streaming provider and the definition of the video content. For details of the Fair Usage Policy associated with this feature, please refer to the InControl Pivi Pro Terms at landrover.com/pivi-pro-terms. HD video will significantly increase data usage.



DESIGN



CAPABILITY

YOUR DISCOVERY

LAND ROVER



SEAMLESS CONNECTIVITY

Your vehicle stays up to date through Software Updates. The vehicle's infotainment, telematics and various control modules can all be updated remotely to help ensure optimal performance. It means that your vehicle just keeps getting better. Optional wireless device charging with phone signal booster lets you charge compatible smartphones without the need for wires or a charging dock. While in the car, your phone will use the vehicle's antenna for improved signal and clearer calls.

DESIGN

 \square

VERSATILITY

CAPABILITY

TECHNOLOGY

YOUR DISCOVERY

WITH MERIDIAN[™], YOU'LL FEEL MORE

Meridian's[™] approach to in-car audio is all about managing the sound stage; intensifying the levels of depth, clarity and realism of the music, by using a combination of sophisticated acoustic technology and strategically positioned speakers. Wherever you sit in the vehicle, you'll get the same concert quality sound. Each strike of the piano, every guitar pick, horn blast, chorus and melody reveals itself with precision and texture, just as the artist intended. It's intimate, dramatic and very atmospheric - whether you're off-road or stuck in rush-hour traffic.

Meridian[™] is a registered trademark of Meridian[™] Audio Ltd. Trifield[™] and the three fields device is a trademark of Trifield™ Productions Ltd. Features and their availability may differ by vehicle specification and market. Visuals aim to represent the perceived placement of the musicians based on an occupant seated on the right side of the vehicle.



1. SOUND SYSTEM

Gives new levels of realism to your favourite music with a combination of speakers, channel amplifier, Audio Equalisation and Dynamic Volume Control.

2. MERIDIAN™ SOUND SYSTEM


Brings detail and clarity to everyone in the car with strategically arranged speakers and a dual-channel subwoofer to deliver a full, sophisticated sound.

VERSATILITY

CAPABILITY

3. MERIDIAN™ SURROUND SOUND SYSTEM

Enjoy an engaging, authentic concert hall experience as you're enveloped in the fullness and clarity of side, front and rear speakers seamlessly integrated using Trifield[™] technology.



YOUR DISCOVERY

Put freedom and adventure back on the map with Land Rover Discovery or Land Rover Discovery R-Dynamic. Discovery is made for the modern family, combining reductive design with a versatile interior, innovative technologies and enhanced capability to create something unmistakable. R-Dynamic takes these credentials and adds a bolder, stealthier stance – giving a strong sporting character.

DESIGN

 \square

VERSATILITY

CAPABILITY

TECHNOLOGY

YOUR DISCOVERY

METROPOLITAN EDITION

Metropolitan Edition combines style with practicality. Diamond Turned wheels, Black brake calipers and Hakuba Silver accents add to its on-road urban appeal, along with a Bright Atlas grille and Discovery script. Comfort is heightened as the sliding panoramic roof brings light into the interior, while Four-zone Climate Control with Climate Row 2 puts everyone in charge of their own experience. Plus, clever technology features fitted as standard include a 12,3" Interactive Driver Display, Head-up Display and wireless device charging.




DESIGN

11

VERSATILITY

CAPABILITY

TECHNOLOGY



YOUR DISCOVERY



ACCESSORIES

Tailor your Land Rover Discovery to your specific needs with a range of accessories, allowing you to take everything you need on your adventures. The Luggage Roof Box, versatile Roof Rack or the Ski/Snowboard Carrier are perfect for family trips, while towing accessories mean you can transport all your equipment with confidence. Plus, our range of Pet Packs are on hand to transport pets with comfort and convenience.

DESIGN

VERSATILITY

CAPABILITY

TECHNOLOGY

YOUR DISCOVERY



THE LAND ROVER COLLECTION

Our exclusive collection of lifestyle accessories is inspired by our vehicles and made with a quintessentially British sense of style.

Land Rover Chronograph Watch - This timepiece features a solar charging face with date aperture and instrument cluster chronograph. Orange accent to the sub-dials, outer dial and second hand.

Premium Golf Umbrella - Non-conductive fibreglass frame golf umbrella. Features vented canopy for additional wind resistance and Land Rover wordmark to the canopy edge.

Modern Driver's Jacket - Be ready for every kind of road. This contemporary driver's jacket offers incredible versatility. Features quilted shoulders, branded poppers to the cuffs and a brushed metal effect wordmark tag. Water-resistant zips and DWR[®] coating.

Land Rover Business Hard Case - Taking design cues from our Land Rover skid plate, this business case in Graphite Grey is ready for whatever the workday brings. A polycarbonate shell, an aluminium frame and TSA-approved locks mean important documents are always kept secure. Other luggage sizes also available.

Weekender Bag - Packed with versatility. Made from highly supple oil-washed natural grained brown leather, this Weekender Bag is flexible in every sense. Ideal for day trips or extended excursions, it features sturdy handles, a detachable padded shoulder strap and a practical zip pocket. Includes protective dust bag.

Defender Multi-tool - Black steel credit card sized multi-tool crafted into a Defender silhouette. Features a range of practical tools including tyre tread gauge.

EXPLORE THE COLLECTION

DESIGN

VERSATILITY

CAPABILITY

TECHNOLOGY

YOUR DISCOVERY

THE WORLD OF LAND ROVER

Your Land Rover has been designed and engineered to help you make more of your world. It can take you to places others simply can't reach, in a style that cannot be matched. With a vehicle from Special Vehicle Operations, that sense of individuality can be taken to even greater heights. As a celebration of the Land Rover lifestyle, we've put together a range of experiences, publications and the Land Rover Lifestyle Collection. There's a world to explore. Get out there and enjoy it.



Ð

> BOOK AN EXPERIENCE

> SPECIAL VEHICLE OPERATIONS

> LAND ROVER COLLECTION







> LAND ROVER ADVENTURE TRAVEL

YOUR DISCOVERY

BUILD YOUR OWN Use the configurator to build our perfect Land Rover Discovery

FIND A RETAILER 0

COMPARE OUR VEHICLES



KEEP ME INFORMED

Important Notice: Important note on imagery & specification. We are living through exceptional times. Due to the Covid pandemic we have been prevented or delayed in the creation of new images of current model years. Now the global impact of micro chip shortages is further affecting build specifications, options and launch timings. Until this unique event settles, please note that many images cannot be updated to 23 model year specifications. Features, options, trim and colour schemes will differ from many images. Customers are urged to consult your local Retailer for detailed 23 model year specifications and do not base an order on marketing imagery and specification alone.

and the specification of the specification and may vary from market to market and are subject to change without notice. Some vehicles are shown with optional equipment and retailer fit accessories that may not be available in all markets. Please contact your local retailer for local availability and production of the specification and may vary from market to market and are subject to change without notice. Colours and colours on this website are based on European spectilication and may vary from market and are subject to charge without horice. Some venices are shown without horice some venices are shown without horice. Some of these colours may not be obtainable in your country. Please check availability of colours and current specifications with your Land Rover Retailer. Distributors and Retailers are shown without horice. Some of these colours may not be obtainable in your country. Please check availability of colours and current specifications with your Land Rover Retailer. Distributors and Retailers are not agents of Jaguar Land Rover Limited and have absolutely no authority to bind Jaguar Land Rover Limited to any express or implied undertaking or representation. Information and images displayed in relation to the InControl technology, including Touchscreen, App screens, or sequences are subject to regular software updates, version control and other system/visual changes depending on options selected. **Optional features** and their availability may differ by vehicle specification (model and powertrain), or require the installation of other features in order to be fitted. Please contact your local current specification (model and powertrain), or require the installation of other features in order to be fitted. Please contact your local current specification (model and powertrain), or require the installation of other features in order to be fitted. Please contact your local current specification (model and powertrain), or require the installation of other features in order to be fitted. Please contact your local current specification (model and powertrain), or require the installation of other features in order to be fitted. Please contact your local current specification (model and powertrain), or require the installation of other features in order to be fitted. Please contact your local current specification (model and powertrain), or require the installation of other features in order to be fitted. Please c in Eiger Grey with Ebony/Light Oyster interior. Vehicles are shown with optional features and accessories fitted (market dependent)

Castrol Castrol EDGE Professional exclusively recommended by Land Rover

<u>∕</u> Android™ is a trademark of Google LLC.

137 YEK

Apple[®] is a registered trademark of Apple Inc. stered in the US and other count

MERIDIAN Meridian™ is a registered trademark of Meridian™ Audio Ltd.



IECOVER

149 UYP



ABOVE & BEYOND

Jaguar Land Rover Limited is constantly seeking ways to improve the specification, design and production of its vehicles, parts and accessories and alterations take place continually, and we reserve the right to change without notice. Some features may vary between optional and standard for different model years. The information, specification

Jaguar Land Rover Limited. Registered Office: Abbey Road, Whitley, Coventry CV3 4LF United Kingdom Registered in England: Number 1672070 landrover.com © Copyright Jaguar Land Rover Limited 2022.

TECHNICAL SPECIFICATION 2022 LAND ROVER DISCOVERY



ABOVE & BEYOND

ABS II5

ENGINES

You can select from a choice of diesel or petrol engines, many are fitted with Mild Hybrid technology (market dependent). These engines are designed for clean and efficient combustion and are all equipped with Stop/Start technology and MHEV engines come with smart regenerative charging.

Configure your Land Rover Discovery at landrover.com

—			DIESEL		
POWERTRAIN			D250	D3	
Transmission			Automatic	Auto	
Driveline			All Wheel Drive (AWD)	All Wheel I	
Maximum power (PS	5 / kW / rpm)		249 / 183 / 4.000	300 / 22	
Maximum torque (Ni	m / rpm)		600 / 1.250-2.250	650 / 1.5	
Capacity (cc)			2.997	2.0	
No. of cylinders / val	ves per cylinder		6 / 4	6	
Cylinder layout			Longitudinal In-Line	Longitudi	
Bore / stroke (mm)			83,0 / 92,31	83,0 /	
Compression ratio (:1)			15,5	1	
FUEL ECONOMY*					
Seating			5 / 7	5	
Consumption	Combined	l/100km (mpg)	7,8	7	
CO ₂ Emissions	Combined	g/km	205	2	
Fuel tank capacity - ι	useable litres		89	3	
Diesel Exhaust Fluid	(DEF) - useable litres		18		
Diesel Particulate Filter (DPF)					
PERFORMANCE					
Seating			5 / 7	5	
Acceleration (secs) 0	-100 km/h (0-60 mph)		8,1 (7,6)	6,9	
Maximum speed km/h (mph)			194 (120)	209	

D300
Itomatic
el Drive (AWD)
221 / 4.000
1.500-2.500
2.997
6/4
Idinal In-Line
0 / 92,31
15,5
5/7
7,8
205
89
18
5/7
,9 (6,5)
09 (130)

■ Standard.

*The figures provided are NEDC calculated from official manufacturer's tests. Figures may vary according to environment and driving style. For comparison purposes only. Real-world figures may differ.

Some features on images may vary between optional and standard for different model years and due to the impact of Covid-19, many of our images have not been updated to reflect 23MY specifications. Please refer to the car configurator and additionally consult your local Retailer for detailed 23MY specifications and do not base an order on website imagery alone. Jaguar Land Rover Limited is constantly seeking ways to improve the specification, design and production of its vehicles, parts and accessories and alterations take place continually, and we reserve the right to change without notice.

TECHNICAL SPECIFICATION

	DIESEL			
BRAKES	D250	D300 19" wheels - 4 piston opposed 2 piece caliper ventilated disc 20"-22" wheels - 6 piston opposed monobloc caliper, ventilated disc		
Front type	4 piston opposed 2 piece caliper, ventilated disc			
Front diameter (mm)	363	19" wheels - 363 20"-22" wheels - 380		
Rear type	Single piston sliding fist with integrated motor-on caliper, ventilated disc	Single piston sliding fist with integrated motor-on caliper, ventilated disc		
Rear diameter (mm)	350	19" wheels - 350 20"-22" wheels - 365		
Park brake	Integrated motor-on caliper	Integrated motor-on caliper		
WEIGHTS (kg)*				
Seating	5 / 7	5 / 7		
Unladen weight (EU)**	2.315 / 2.367	2.315 / 2.367		
Unladen weight (DIN) [†]	2.240 / 2.292	2.240 / 2.292		
Gross Vehicle Weight (GVW)	3.080 / 3.220	3.080 / 3.220		
TOWING (kg)				
Seating	5 / 7	5 / 7		
Unbraked trailer	750	750		
Maximum towing	3.500	3.500 ⁺⁺		
Maximum coupling point (nose weight) [‡]	350	350		
Maximum vehicle and trailer combination	6.580 / 6.720	6.580 / 6.720		
ROOF CARRYING (kg)				
Maximum roof load (including cross bars)	80	80		

*Weights reflect vehicles to standard specifications. Optional extras increase weight. **Includes a 75kg driver, full fluids and

90% fuel.

[†]Includes full fluids and 90% fuel. ^{††}Maximum towing capacity is limited to 2.500kg when the 20" Style 5011, 5 split-spoke, Gloss Sparkle Silver wheel is fitted.

[‡]When fitted with Electrically Deployable Tow Bar. 195kg with Detachable Tow Bar.

ENGINES

			DIESEL MHEV				
POWERTRAIN			D250		D300		
Mild Hybrid Electric Vehicle (MHEV)							
Transmission			Auto	matic	Automatic		
Driveline			All Wheel D	Drive (AWD)	All Wheel Drive (AWD)		
Maximum power (PS	/ kW / rpm)		249 / 18	249 / 183 / 4.000		300 / 221 / 4.000	
Maximum torque (Nr	n / rpm)		570 / 1.250-2.250		650 / 1.500-2.500		
Capacity (cc)			2.9	2.997		2.997	
No. of cylinders / valv	ves per cylinder		6.	/ 4	6 / 4		
Cylinder layout			Longitudi	nal In-Line	Longitudinal In-Line		
Bore / stroke (mm)			83,0 /	92,31	83,0 /	92,31	
Compression ratio (:1	1)		15	5,5	15,5		
FUEL ECONOMY - NEDC EQUIVALENT (NEDC2)*		CLASS A	CLASS B	CLASS A	CLASS B		
Seating			5/7	5 / 7	5 / 7	5/7	
NEDC2	Urban	l/100km (mpg)	9,1 (31,0) / 9,1 (30,9)	9,2 (30,6) / 9,2 (30,6)	9,1 (31,0) / 9,1 (30,9)	9,2 (30,6) / 9,2 (30,6)	
	Extra Urban	l/100km (mpg)	6,3 (44,7) / 6,3 (44,7)	6,4 (44,2) / 6,4 (44,1)	6,3 (44,7) / 6,3 (44,7)	6,4 (44,2) / 6,4 (44,1)	
Consumption	Combined	l/100km (mpg)	7,3 (38,5) / 7,4 (38,4)	7,4 (38,0) / 7,4 (38,0)	7,3 (38,5) / 7,4 (38,4)	7,4 (38,0) / 7,4 (38,0)	
NEDC2	Urban	g/km	241 / 241	243 / 244	241 / 241	243 / 244	
CO_2 Emissions	Extra Urban	g/km	167 / 167	168 / 169	167 / 167	168 / 169	
	Combined	g/km	194 / 194	196 / 196	194 / 194	196 / 196	
FUEL ECONOMY - W	NLTP**						
Seating		5 / 7		5 / 7			
	Low	l/100km (mpg)	12,5-12,5 (22,5-22,6) / 12,5-12,5 (22,5-22,6)		12,5-12,5 (22,5-22,6) / 12,5-12,5 (22,5-22,6)		
	Medium	l/100km (mpg)	8,1-8,7 (35,1-32,6) / 8,2-8,8 (34,6-32,2)		8,1-8,7 (35,1-32,6) / 8,2-8,8 (34,6-32,2)		
WLTP	High	l/100km (mpg)	6,5-7,2 (43,2-39,3) / 6,6-7,3 (42,7-38,8)		6,5-7,2 (43,2-39,3) / 6,6-7,3 (42,7-38,8)		
Consumption	Extra High	l/100km (mpg)	8,3-8,9 (34,1-31,9) / 8,3-8,9 (33,9-31,6)		8,3-8,9 (34,1-31,9) / 8,3-8,9 (33,9-31,6)		
	Combined	l/100km (mpg)	8,3-8,8 (34,0-32,1) / 8,3-8,8 (34,0-32,1)		8,3-8,8 (34,0-32,1) / 8,3-8,8 (34,0-32,1)		
WLTP CO ₂ Emissions	Low	g/km	329-327 / 328-327		329-327 / 328-327		
	Medium	g/km	211-227 / 214-230		211-227 / 214-230		
	High	g/km	171-188 / 173-191		171-188 / 173-191		
	Extra High	g/km	217-232 / 218-234		217-232 / 218-234		
	Combined	g/km	217-230 / 218-232		217-230 / 218-232		

■ Standard.

Class A (20-22" wheels) Class B (19" wheels)

*The figures provided are NEDC2 calculated from official manufacturer's WLTP tests in accordance with EU legislation. For comparison purposes only. Real-world figures may differ. CO₂ and fuel economy figures may vary according to factors such as driving styles, environmental conditions, load, wheel fitment and accessories fitted. NEDC2 are figures calculated using a Government formula from WLTP figures equivalent to what they would have been under the old NEDC test. The correct tax treatment can then be applied. **The figures provided are as a result of official manufacturer's tests in accordance with EU legislation. For comparison

purposes only. Real-world figures may differ. CO₂ and fuel economy figures may vary according to factors such as driving styles, environmental conditions, load, wheel fitment and accessories fitted.

TECHNICAL SPECIFICATION

	DIESEL MHEV			
FUEL ECONOMY - continued	D250	D300		
Fuel tank capacity - useable litres	89	89		
Diesel Exhaust Fluid (DEF) - useable litres	18	18		
Diesel Particulate Filter (DPF)				
PERFORMANCE				
Seating	5/7	5 / 7		
Acceleration (secs) 0-100 km/h (0-60 mph)	8,1 (7,6)	6,8 (6,5)		
Maximum speed km/h (mph)	194 (120)	209 (130)		
BRAKES				
Front type	4 piston opposed 2 piece caliper, ventilated disc	19" wheels - 4 piston opposed 2 piece caliper, ventilated disc 20"-22" wheels - 6 piston opposed monobloc caliper, ventilated disc		
Front diameter (mm)	363	19" wheels - 363 20"-22" wheels - 380		
Rear type	Single piston sliding fist with integrated motor-on caliper, ventilated disc	Single piston sliding fist with integrated motor-on caliper, ventilated disc		
Rear diameter (mm)	350	19" wheels - 350 20"-22" wheels - 365		
Park brake	Integrated motor-on caliper	Integrated motor-on caliper		
WEIGHTS (kg)*				
Seating	5 / 7	5 / 7		
Unladen weight (EU)**	2.386 / 2.437	2.386 / 2.437		
Unladen weight (DIN) [†]	2.311 / 2.362	2.311 / 2.362		
Gross Vehicle Weight (GVW)	3.080 / 3.260	3.080 / 3.260		
TOWING (kg)				
Seating	5 / 7	5 / 7		
Unbraked trailer	750	750		
Maximum towing	3.500	3.500		
Maximum coupling point (nose weight) ^{††}	350	350		
Maximum vehicle and trailer combination	6.580 / 6.760	6.580 / 6.760		
ROOF CARRYING (kg)				
Maximum roof load (including cross bars)	80	80		

■ Standard.

*Weights reflect vehicles to standard specifications. Optional extras increase weight. **Includes a 75kg driver, full fluids and 90% fuel.

[†]Includes full fluids and 90% fuel. ^{††}When fitted with Electrically Deployable Tow Bar. 195kg with Detachable Tow Bar.

ENGINES

		PETROL		PETROL MHEV			
POWERTRAIN			P300		P360		
Mild Hybrid Electric	Vehicle (MHEV)		-	-			
Transmission			Autor	Automatic		Automatic	
Driveline			All Wheel D	Prive (AWD)	All Wheel Drive (AWD)		
Maximum power (PS	/ kW / rpm)		300 / 22	300 / 221 / 5.500		360 / 265 / 5.500-6.500	
Maximum torque (Nr	m / rpm)		400 / 1.500-4.500		500 / 1.750-5.000		
Capacity (cc)			1.997		2.996		
No. of cylinders / valv	ves per cylinder		4 /	′ 4	6 /	6 / 4	
Cylinder layout			Longitudir	Longitudinal In-Line		Longitudinal In-Line	
Bore / stroke (mm)			83,0 /	92,29	83,0 /	92,29	
Compression ratio (:	1)		9,5+	/ -0,5	10,5		
FUEL ECONOMY - NEDC EQUIVALENT (NEDC2)*		CLASS A	CLASS B	CLASS A	CLASS B		
Seating			5 / 7		5 / 7		
	Urban	l/100km (mpg)	10,9 (25,9) / 10,9 (25,8)	11,0 (25,6) / 11,1 (25,6)	12,1 (23,3) / 12,1 (23,3)	12,2 (23,1) / 12,2 (23,1)	
NEDC2	Extra Urban	l/100km (mpg)	8,1 (35,0) / 8,1 (34,9)	8,3 (34,1) / 8,3 (34,0)	7,6(37,1)/7,6(37,0)	7,7 (36,9) / 7,7 (36,9)	
Consumption	Combined	l/100km (mpg)	9,1 (31,0) / 9,1 (30,9)	9,3 (30,4) / 9,3 (30,3)	9,3 (30,5) / 9,3 (30,5)	9,3 (30,3) / 9,3 (30,3)	
	Urban	g/km	248 / 248	251 / 251	275 / 275	278 / 278	
NEDC2 CO ₂ Emissions	Extra Urban	g/km	183 / 184	188 / 189	173 / 173	174 / 174	
	Combined	g/km	207 / 208	211/212	210/210	212 / 212	
FUEL ECONOMY - \	WLTP**						
Seating		5 / 7		5 / 7			
	Low	l/100km (mpg)	15,2-16,2 (18,6-17,4) / 15,4-16,4 (18,3-17,2)		14,7-15,2 (19,3-18,6) / 14,8-15,4 (19,1-18,4)		
	Medium	l/100km (mpg)	10,6-11,8 (26,5-23,9) / 10,8-12,0 (26,1-23,5)		10,2-11,1 (27,7-25,4) / 10,4-11,3 (27,2-25,0)		
WLTP	High	l/100km (mpg)	9,3-10,4 (30,4-27,2) / 9,4-10,6 (30,0-26,8)		8,9-9,4 (31,7-29,9) / 9,0-9,5 (31,5-29,7)		
Consumption	Extra High	l/100km (mpg)	11,1-12,3 (25,4-23,0) / 11,2-12,4 (25,1-22,8)		10,4-11,2 (27,1-25,2) / 10,5-11,3 (26,9-25,0)		
	Combined	l/100km (mpg)	11,0-12,1 (25,7-23,3) / 11,2-12,3 (25,3-23,0)		10,5-11,1 (26,9-25,4) / 10,6-11,3 (26,6-25,0)		
WLTP CO ₂ Emissions	Low	g/km	343-366 / 348-371		330-343 / 333-346		
	Medium	g/km	240-266 / 244-271		230-250 / 234-254		
	High	g/km	209-234 /	209-234 / 212-238		201-212 / 202-214	
	Extra High	g/km	251-277 / 253-280		235-253 / 237-255		
	Combined	g/km	248-273 /	248-273 / 252-277		236-251 / 238-254	

■ Standard - Not Available.

Class A (17", 18" and 20" wheels) Class B (19" and 21" wheels)

*The figures provided are NEDC2 calculated from official manufacturer's WLTP tests in accordance with EU legislation. For comparison purposes only. Real-world figures may differ. CO₂ and fuel economy figures may vary according to factors such as driving styles, environmental conditions, load, wheel fitment and accessories fitted. NEDC2 are figures calculated using a Government formula from WLTP figures equivalent to what they would have been under the old NEDC test. The correct tax treatment can then be applied. **The figures provided are as a result of official manufacturer's tests in accordance with EU legislation. For comparison purposes only. Real-world figures may differ. CO_2 and fuel economy figures may vary according to factors such as driving styles, environmental conditions, load, wheel fitment and accessories fitted.

TECHNICAL SPECIFICATION

	PETROL	PETROL MHEV	
FUEL ECONOMY - continued	P300	P360	
Fuel tank capacity - useable litres	90	90	
Gasoline Particulate Filter (GPF)		_	
PERFORMANCE			
Seating	5/7	5 / 7	
Acceleration (secs) 0-100 km/h (0-60 mph)	7,3 (6,9)	6,5 (6,2)	
Maximum speed km/h (mph)	201 (125)	209 (130)	
BRAKES			
Front type	4 piston opposed 2 piece caliper, ventilated disc	6 piston opposed monobloc caliper, ventilated disc	
Front diameter (mm)	363	380	
Rear type	Single piston sliding fist with integrated motor-on caliper, ventilated disc	Single piston sliding fist with integrated motor-on caliper, ventilated disc	
Rear diameter (mm)	350	365	
Park brake	Integrated motor-on caliper	Integrated motor-on caliper	
WEIGHTS (kg)*			
Seating	5 / 7	5 / 7	
Unladen weight (EU)**	2.232 / 2.284	2.366 / 2.417	
Unladen weight (DIN) [†]	2.157 / 2.209	2.291 / 2.342	
Gross Vehicle Weight (GVW)	2.940 / 3.120	3.020 / 3.210	
TOWING (kg)			
Seating	5 / 7	5 / 7	
Unbraked trailer	750	750	
Maximum towing	2.700	3.500	
Maximum coupling point (nose weight) ^{††}	350	350	
Maximum vehicle and trailer combination	5.640 / 5.820	6.520 / 6.710	
ROOF CARRYING (kg)			
Maximum roof load (including cross bars)	80	80	

- Not Available.

*Weights reflect vehicles to standard specifications. Optional extras increase weight. **Includes a 75kg driver, full fluids and 90% fuel. [†]Includes full fluids and 90% fuel. ^{††}When fitted with Electrically Deployable Tow Bar. 195kg with Detachable Tow Bar.

DIMENSIONS AND CAPABILITIES

STANDARD RIDE HEIGHT

Maximum height 1.888mm (Air suspension) Access height air suspension setting will reduce the above by 40mm

OFF-ROAD RIDE HEIGHT

Maximum height 1.964mm (Air suspension)

HEADROOM

Maximum front/rear headroom with standard roof 1.001mm / 991mm Maximum front/rear headroom with panoramic roof 1.016mm / 991mm

LEGROOM

Maximum front legroom 993mm Maximum rear legroom second row 950mm Maximum rear legroom third row 850mm

LOADSPACE CAPACITY

Height 854mm, Width 1.411mm* Loadspace width between arches 1.200mm Maximum loadspace volume behind first row 5 seats / 7 seats Dry 2.061 / 1.997 litres**, Wet 2.485 / 2.391 litres[†] Maximum loadspace volume behind second row 5 seats / 7 seats Dry 986 / 922 litres**, Wet 1.231 / 1.137 litres[†] Maximum loadspace volume behind third row Dry 172 litres**, Wet 258 litres[†]

*Loadspace width will be 1.273mm when 4-zone climate control is fitted. **Dry: Volume as measured with VDA-compliant solid blocks (200mm x 50mm x 100mm). [†]Wet: Volume as measured by simulating the loadspace filled with liquid. ^{††}Wading depth (25 deg entry and exit) 750mm, deep fording depth (9 deg entry and exit) 900mm. [‡]In off-road height and tow eye cover removed.

OBSTACLE CLEARANCE

Standard (Air suspension) 207mm Off-road (Air suspension) 283mm

TURNING CIRCLE

Kerb-to-kerb 12,41m Wall-to-wall 12,84m Turns lock-to-lock 2,7

WADING DEPTH⁺⁺ Maximum wading depth Air suspension 900mm



А	В	С
Approach Angle	Ramp Angle	Departure Angle
26,0°	21,2°	24,8°
34,0°	27,5°	30,0°
	26,0°	26,0° 21,2°





Air suspension 1.692,4mm

Air suspension 1.686,6mm

